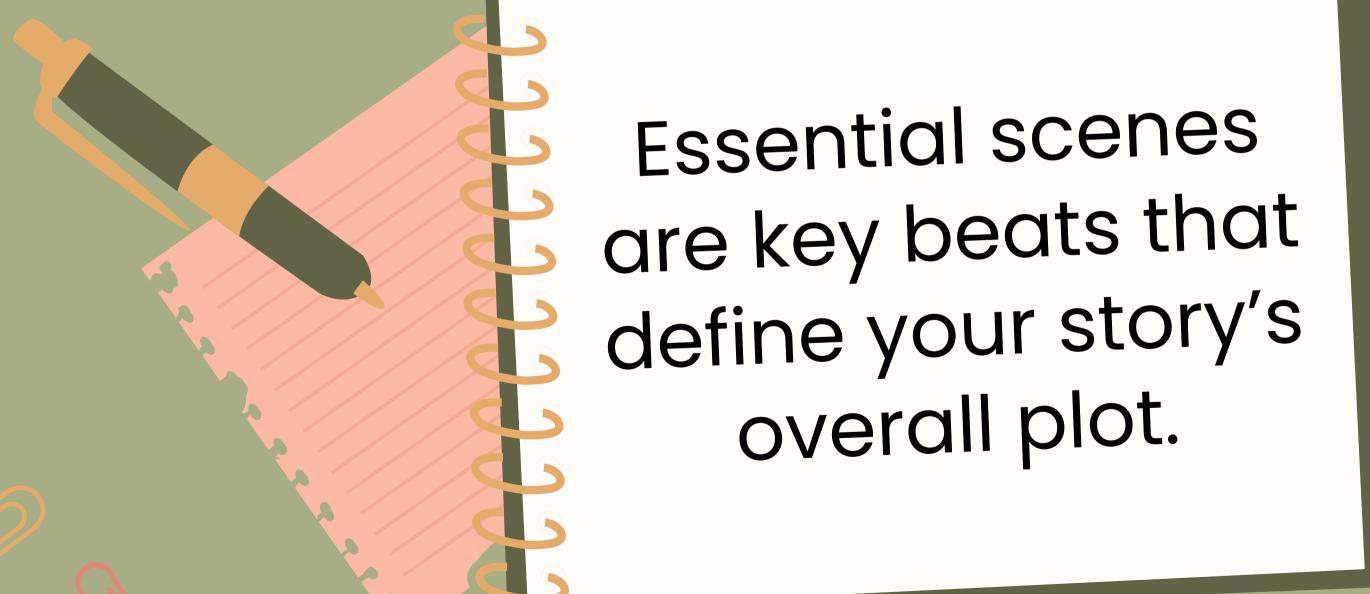
WRITING THE ESSENTIAL SCENES OF ACT TWO

OVERVIEW

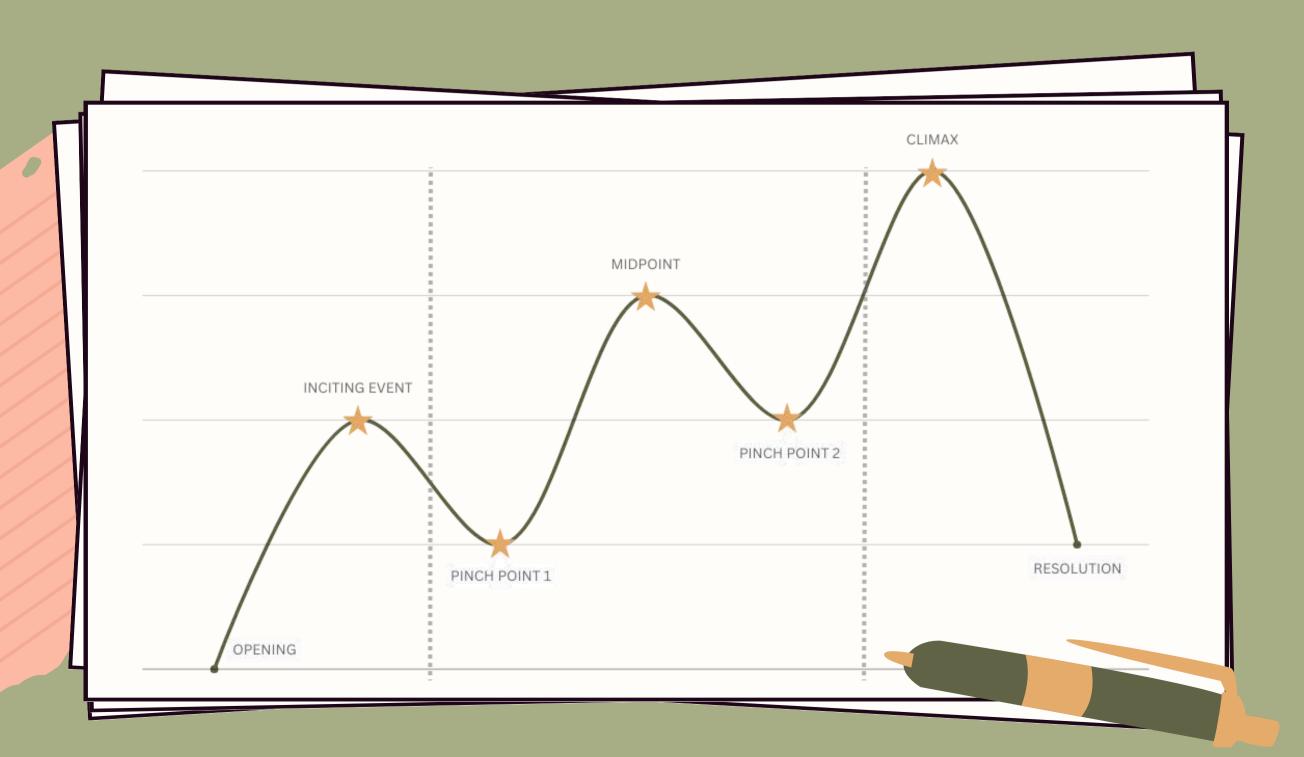
- What are the essential scenes of Act 2?
- What makes them work?
- What questions should they answer?

WHAT ARE ESSENTIAL SCENES?



ESSENTIAL SCENES OF ACT 2

Essential scenes uphold the narrative structure of your story.



THE ESSENTIAL SCENES OF ACT 2 IN MEANGIRLS

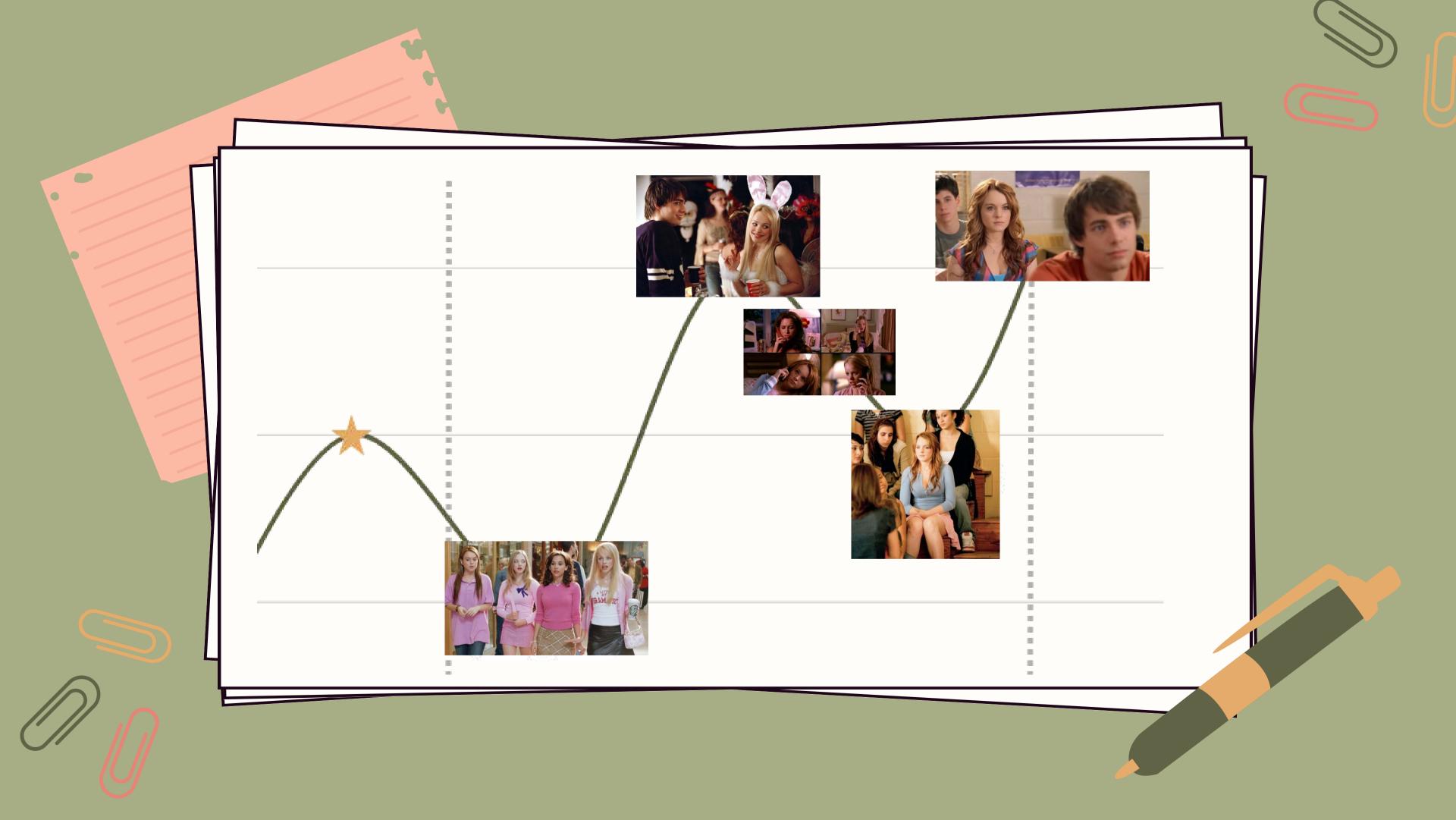












THE NEW WORLD

- Introduces new setting and status quo
- Slowly builds tension and stakes
- Adds complications that set up future conflict

THE NEW WORLD

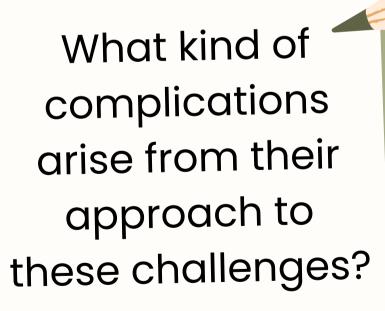
The New World sets up your story and builds tension with early plot points and establishing details.

- Establish a pressing external conflict at the first pinch point
- Break down the protagonist's goal into smaller, actionable steps
- Maintain a clear chain of cause and effect

THE NEW WORLD

What is your protagonist's new goal?

What kind of challenges do they encounter in pursuing it?





THE MIDPOINT

- Brings the current stakes to a peak
- Marks a tonal shift in the story
- Reveals the protagonist's fatal flaw

THE MIDPOINT

The Midpoint acts as a mini-climax and provides catharsis for the tension built up in the first half of the story.

- Create a false victory/defeat that complicates (but doesn't change) the stakes
- Resolve the first external conflict
- Underline the protagonist's fatal flaw

THE MIDPOINT



what major event alters the status quo?

How is it the protagonist's fault?



THE NEW WORLD, TWISTED

- Introduces the (new) new status quo
- Offers a brief break in tension
- Focuses on the protagonist's development

THE NEW WORLD, TWISTED

The New World,
Twisted shows
how the original
status quo of Act
2 has been
corrupted.

- Split focus between external and internal conflicts
- Offer a break in tension using fewer action sequences
- Set up the protagonist's upcoming breaking point

THE NEW WORLD, TWISTED

How has the protagonist's goal changed or become more complicated?

How has their approach changed as a result?





MISTAKES & CONSEQUENCES

- Establishes your story's "rock bottom"
- Forces the protagonist to confront their internal conflict
- Acts as the climax of their character arc

MISTAKES & CONSEQUENCES

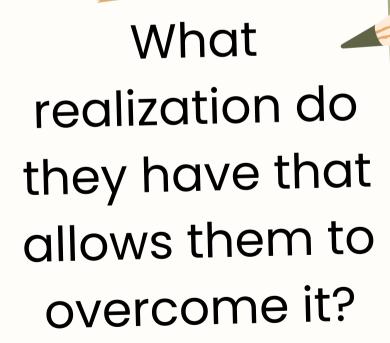
Mistakes &
Consequences
forces the
protagonist to
finally confront
their fatal flaw.

- Force the protagonist to make a mistake due to their fatal flaw
- Isolate them from other key characters
- Give them a realization about their flaw

MISTAKES & CONSEQUENCES

What major event disrupts the status quo?

How does the protagonist come to recognize their fatal flaw?





ACT 3 TRANSITION

- Sets up the climax
- Marks another tonal shift
- Raises tension and stakes

ACT 3 TRANSITION

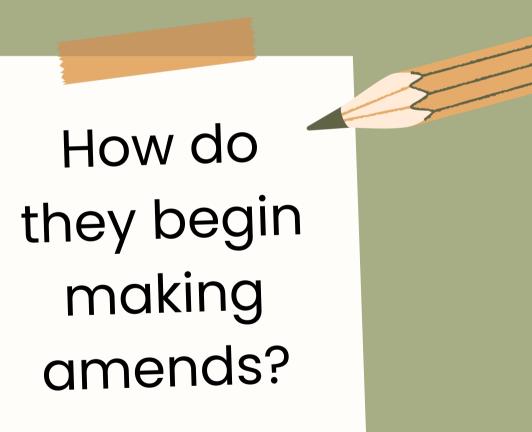
The Act 3
Transition ties up
loose ends and
shifts focus to the
upcoming climax.

- Establish the protagonist's new perspective
- Reiterate the stakes and primary external conflict
- Create a "plan of action" to ground readers

ACT 3 TRANSITION

How does the protagonist's new perspective change their approach?

What makes this approach more likely to succeed?





CONCLUSION

• Essential scenes define your story's structure in Act 2.

• The New World establishes the external conflict and the protagonist's goal.

CONCLUSION

- The Midpoint resolves the tension of the first half of the story.
- The New World, Twisted shifts focus to the protagonist's character arc.

CONCLUSION

- Mistakes & Consequences forces the protagonist to confront their fatal flaw.
- The Act 3 Transition draws readers' attention back to the main plot.

THANK YOU!

- leytaylorjohnson@gmail.com
- leytaylorjohnson.com
- (a) @leytaylorjohnson

